Video: Recovery





Recovery References

- Mass Fatality Incident Family Assistance Operations
- Active Shooter Healthcare Facility Emergency Operations
- Responding to Victims of Mass Crimes
- UCLA Responding to a Crisis at School
- "I Love U Guys" Foundation Reunification
- National Disaster Recovery Framework



National Disaster Recovery Framework

Second Edition June 2016

taeni sionan et unvenge Sie fer Trom anstronom





Recommended Strategies for Local and State Agencies



Preparedness Plan Development

STEP 1:	STEP 2:	STEP 3:	STEP 4:	STEP 5:	STEP 6:
Form Planning	Conduct Risk	Establish Goals	Assess Courses	Draft Plan	Training and
Team	Assessment	& Objectives	of Action	& Approve	Exercise
Identify Core Planning Team Form a Common Framework Define and Assign Roles Determine a Meeting Schedule	Identify Threats and Hazards Assess Risk Prioritize Risk and Hazards	Develop Goals Develop Objectives	Identify Courses of Action Identify Resources Assign COAs to Positions	Format the Plan Write the Plan Review the Plan Approve and Share the Plan	Train Stakeholders Exercise the Plan Review the Plan Review, Revise, and Maintain the Plan





Form the Planning Team

Include internal and external partners:

- Operations Managers
- Human Resources or Personnel
- Risk, Security, and Safety Directors
- General Counsel
- Maintenance or Facilities Director
- Law Enforcement, Fire, and EMS
- Landlord and Neighboring Tenants or Businesses





Step 2 in the Planning Process

STEP 1:	STEP 2:	STEP 3:	STEP 4:	STEP 5:	STEP 6:
Form Planning	Conduct Risk	Establish Goals	Assess Courses	Draft Plan	Training and
Team	Assessment	& Objectives	of Action	& Approve	Exercise
Identify Core Planning Team Form a Common Framework Define and Assign Roles Determine a Meeting Schedule	Identify Threats and Hazards Assess Risk Prioritize Risk and Hazards	Develop Goals Develop Objectives	Identify Courses of Action Identify Resources Assign COAs to Positions	Format the Plan Write the Plan Review the Plan Approve and Share the Plan	Train Stakeholders Exercise the Plan Review the Plan Review, Revise, and Maintain the Plan



Risk Analysis as a Planning Tool

Risk is the potential for an unwanted outcome from an incident; it has three components:

- Threat
- Vulnerability
- Consequence

Assessing risk will help you:

- Understand your situation
- Prioritize actions
- Identify and compare options
- Allocate resources



Threat and Hazard Identification and Risk Assessment (THIRA) and Stakeholder Preparedness Review (SPR) Guide

Comprehensive Preparedness Guide (CPG) 201 3rd Edition May 2018





Workplace Violence and Categories

түре

Violent acts by criminals who have no other connection with the workplace but enter to commit robbery or another crime.


түре 2 Violence directed at employees by customers, clients, patients, students, inmates, or any others for whom an organization provides services.

түре З

Violence against coworkers, supervisors, or managers by a present or former employee.



Violence committed in the workplace by someone who doesn't work there but has a personal relationship with an employee—an abusive spouse or domestic partner.



41



Step 3 in the Planning Process

STEP 1:	STEP 2:	STEP 3:	STEP 4:	STEP 5:	STEP 6:
Form Planning	Conduct Risk	Establish Goals	Assess Courses	Draft Plan	Training and
Team	Assessment	& Objectives	of Action	& Approve	Exercise
Identify Core Planning Team Form a Common Framework Define and Assign Roles Determine a Meeting Schedule	Identify Threats and Hazards Assess Risk Prioritize Risk and Hazards	Develop Goals Develop Objectives	Identify Courses of Action Identify Resources Assign COAs to Positions	Format the Plan Write the Plan Review the Plan Approve and Share the Plan	Train Stakeholders Exercise the Plan Review the Plan Review, Revise, and Maintain the Plan



Establish Goals and Objectives

Determine Goals and Objectives

Goal: Broad statement directing personnel and resources on what they should achieve

Objective: Determining the actions participants must take in order to achieve those goals

Goals and objectives define the desired end-states for the operations addressed in the active shooter plan



Step 4 in the Planning Process

STEP 1:	STEP 2:	STEP 3:	STEP 4:	STEP 5:	STEP 6:
Form Planning	Conduct Risk	Establish Goals	Assess Courses	Draft Plan	Training and
Team	Assessment	& Objectives	of Action	& Approve	Exercise
Identify Core Planning Team Form a Common Framework Define and Assign Roles Determine a Meeting Schedule	Identify Threats and Hazards Assess Risk Prioritize Risk and Hazards	Develop Goals Develop Objectives	Identify Courses of Action Identify Resources Assign COAs to Positions	Format the Plan Write the Plan Review the Plan Approve and Share the Plan	Train Stakeholders Exercise the Plan Review the Plan Review, Revise, and Maintain the Plan



Essential Courses of Action





Step 5 in the Planning Process

STEP 1:	STEP 2:	STEP 3:	STEP 4:	STEP 5:	STEP 6:
Form Planning	Conduct Risk	Establish Goals	Assess Courses	Draft Plan	Training and
Team	Assessment	& Objectives	of Action	& Approve	Exercise
Identify Core Planning Team Form a Common Framework Define and Assign Roles Determine a Meeting Schedule	Identify Threats and Hazards Assess Risk Prioritize Risk and Hazards	Develop Goals Develop Objectives	Identify Courses of Action Identify Resources Assign COAs to Positions	Format the Plan Write the Plan Review the Plan Approve and Share the Plan	Train Stakeholders Exercise the Plan Review the Plan Review, Revise, and Maintain the Plan



Drafting & Reviewing the Plan

Best writing practices

- Use simple language
- Use short, active voice sentences
- Give enough detail to convey easily understood, actionable guidance
- Focus on mission guidance
- Plan review criteria
- Adequacy
- Feasibility
- Acceptability
- Completeness
- Compliancy





Developing and Maintaining Emergency Operations Plans

Comprehensive Preparedness Guide (CPG) 101 Version 2.0

November 2010



Emergency Action Plan Resources

Whether you're drafting a first plan or adjusting your existing Emergency Action Plan (EAP), CISA has developed the following resources to get you started:

The Active Shooter Emergency Plan Guide is a virtual learning tool that helps organizations take the first steps toward building an EAP.

The Active Shooter Emergency Action Plan Template is a fillable form to document the organization's EAP. *cisa.gov/publication/active-shooter-emergency-*

<u>cisa.gov/publication/active-snooter-emergency-</u> <u>action-plan-guide</u>

The Active Shooter Emergency Action Plan Video uses first-hand perspectives of those who have survived incidents to inform and guide developers of EAPs.

<u>cisa.gov/active-shooter-emergency-action-plan-</u> <u>video</u>





Step 6 in the Planning Process

STEP 1:	STEP 2:	STEP 3:	STEP 4:	STEP 5:	STEP 6:
Form Planning	Conduct Risk	Establish Goals	Assess Courses	Draft Plan	Training and
Team	Assessment	& Objectives	of Action	& Approve	Exercise
Identify Core Planning Team Form a Common Framework Define and Assign Roles Determine a Meeting Schedule	Identify Threats and Hazards Assess Risk Prioritize Risk and Hazards	Develop Goals Develop Objectives	Identify Courses of Action Identify Resources Assign COAs to Positions	Format the Plan Write the Plan Review the Plan Approve and Share the Plan	Train Stakeholders Exercise the Plan Review the Plan Review, Revise, and Maintain the Plan



Security Resources and Training

DHS-CISA primary resources on <u>cisa.gov/active-shooter-preparedness</u>:

- Active Shooter How to Respond booklet, pocket card, poster
- Active Shooter Preparedness: Access & Functional Needs: What You Should Know video
- Active Shooter Recovery Guide and Recovering from an Active Shooter Incident fact sheet
- Translated active shooter materials
- Insider Threat Mitigation Guide
- Employee Vigilance Through the Power of Hello

Independent study courses on FEMA Emergency Management Institute (<u>training.fema.gov</u>):

- IS 906: Workplace Security Awareness
- IS 907: Active Shooter: What You Can Do
- IS 914: Surveillance Awareness: What You Can Do
- IS 915: Protecting Critical Infrastructure Against Insider Threat



Training Delivery

Use a variety of training avenues:



New employee orientation



"All Hands" meetings



[
	E		
		2	হ

Newsletters and internal broadcasts

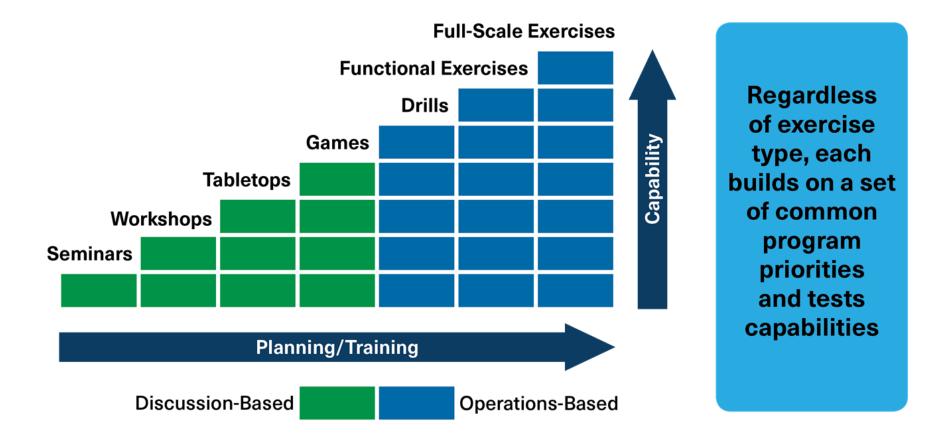


Online courses

Include part-time employees and volunteers



Progressive Approach



Homeland Security Exercise and Evaluation Program (HSEEP) JANUARY 2020

The Way Ahead

Get Approval From Senior Leadership Identify Planning Team and Train Team Finish Plan Within Six Months

Implement Training and Documentation Within Eight Months

Conduct Notification

Conduct Tabletop Exercise Within 12 Months

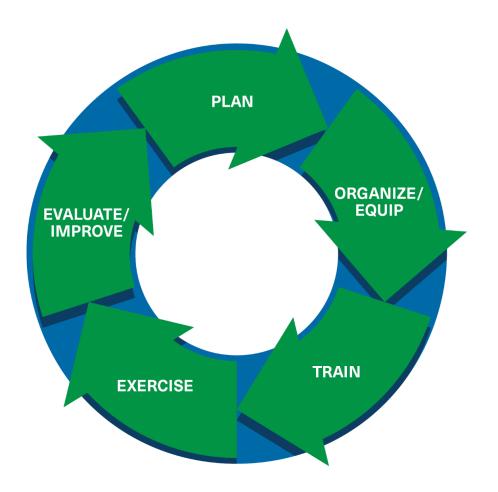
Conduct Full-Scale Exercise Within 18 Months

Revise Plan Input From Exercises Modify and Update as Needed



Preparedness Cycle

The Preparedness Cycle is ongoing





Active Shooter Preparedness Webinar



For more information, visit: <u>cisa.gov/active-shooter-preparedness</u>

Contact the Active Shooter Program: <u>Asworkshop@cisa.dhs.gov</u>

